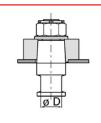
KINGPINS

KING PIN IDENTIFICATION



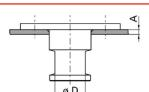
ø D

CONE SHAPED

Pins for retention plates with cone shaped locating hole (flange).

DROP OUT

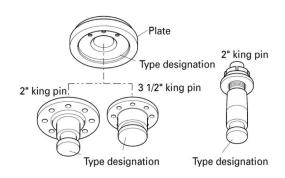
Pins for dish-shaped retention plates. The pin is bolted to the retention plate and is easy to replace from underneath.



DROP IN

Pins without a retention plate. The pin is bolted to the top plate.



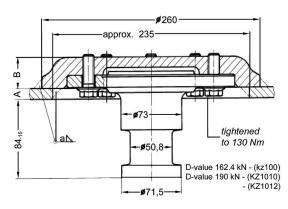


The respective type designation is stamped into the pin and the retention plate: (As shown).

TRT TIP

Always replace mounting bolts each time you change the king pin. Torque to manufacturers settings.

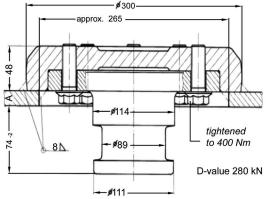
KZ 1008, KZ 1012



Skid Plate Thickness Part No. Colour Retention Plate King Pin 8mm KZ 1008 White KZ 1008-02 KZ 1012-01 10mm KZ 1010 Blue KZ 1010-02 KZ 1012-01 12mm KZ 1012 Yellow KZ 1412-02 KZ 1012-01



KZ 1016



Skid Plate Thickness Part No

16mm KZ 1016 KZ 1016-04

Part No. Retention Plate King Pin

KZ 1016-01



