POSSIBLE BPW TRAILER AXLE

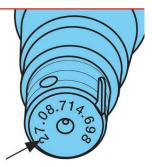
## **BPW AXLE IDENTIFICATION**

#### BPW Original spare parts, Series H/R; KH/KR; NH/NR

Glued Type plate from year of manufacturer 2000

Riveted Type Plate up to year of manufacturer 1999

BPW BERGISCHE ACHSEN KG D-51674 Wiehl Germany				
(PD)	HSF 9010 ECO			SN 4218
	30.38.743.000		Bj.	993110227
	zul. Achslast perm. axle capacity charge adm.	TYP	S 90	TDB 00 07
		stat. 9000	) kg	105 km/h



BPW Axle Number punched into the end of the axle stub.

The Inner and Outer Bearing Numbers & Hub Cap dimensions and thread can help I.D. the axle. Refer pages 134-136



Certificate TypeTest Report No.

Stat. = Max static axle load on ground Tech. = "permissible techn. axle load" = Test load of wheel brakes

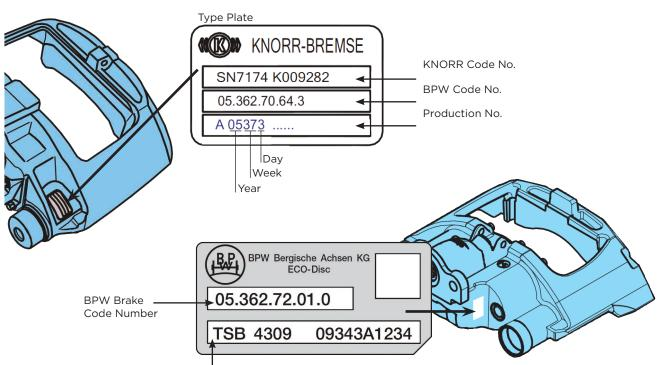




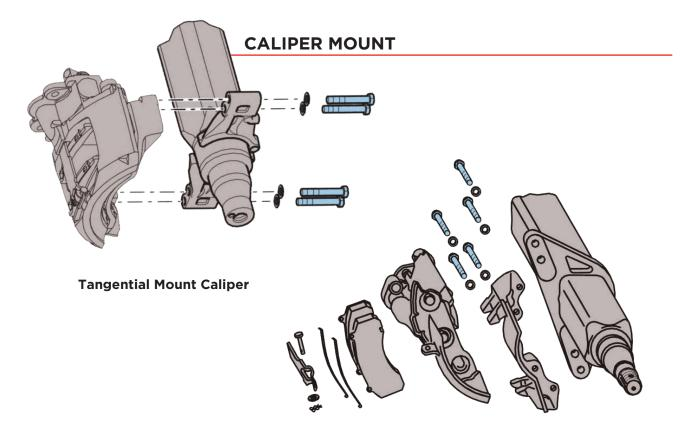
# **BPW TRAILER AXLE**

## **BPW AXLE IDENTIFICATION**

MADE POSSIBLE



BPW Brake Type & Serial Number of the Brake

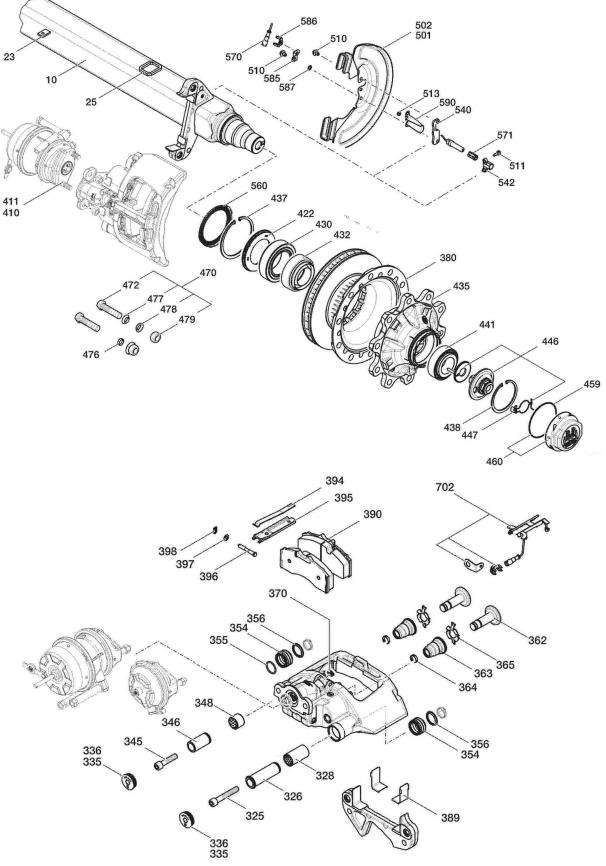


**Axial Mount Caliper** 



## TRI MADE POSSIBLE BPW TRAILER AXLE

## BPW SKHZF 9008-15 ECO PLUS 2

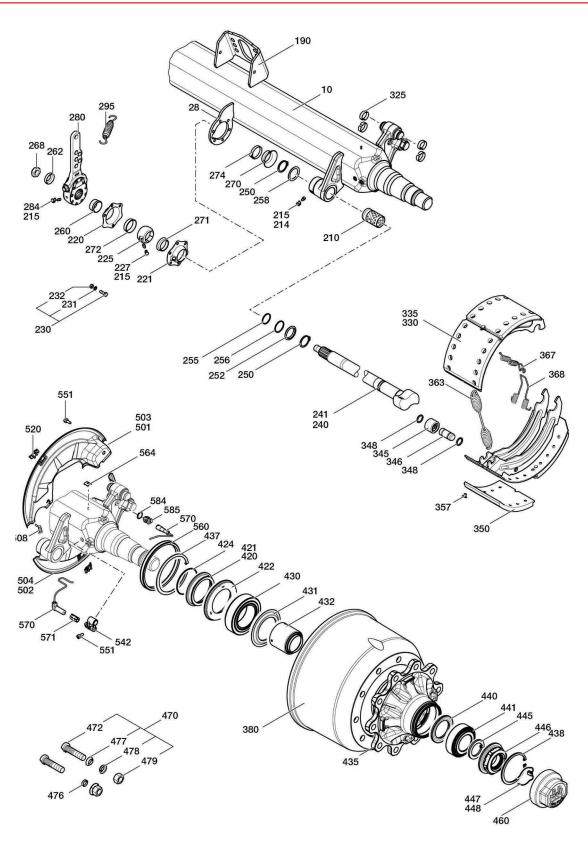




RT MADE POSSIBLE

## **BPW TRAILER AXLE**

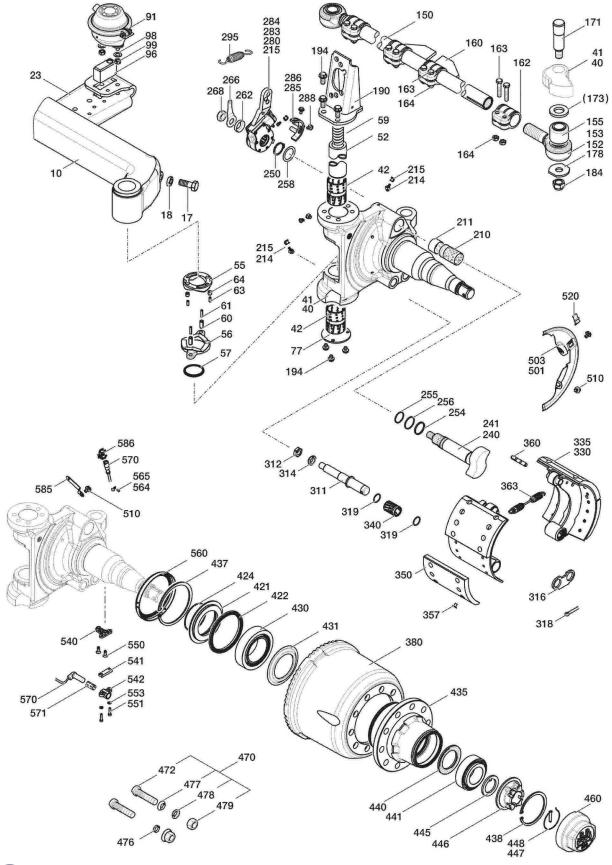
## **BPW DRUM AXLE ECO PLUS**





## RT MADE POSSIBLE **BPW TRAILER AXLE**

#### **BPW STEERING AXLE ECO MAXX**





**R** POSSIBLE

# **BPW TRAILER AXLE**

## **BPW AXLE TRT RO8 SPEC**

